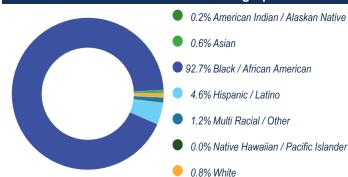


MARTIN LUTHER KING HIGH SCHOOL

2021-22 SCHOOL PROGRESS REPORT ON EDUCATION AND EQUITY

School Code | 6060 Sector | District Network | Network 4
Principal Name | Mrs Keisha Wilkins
Address | 6100 Stenton Ave
Phone | 215-400-3500 Website | mlkhs.philasd.org/
Report Type | High School Grades in Report | 9-12
Admissions Category | Neighborhood
Turnaround Model | N/A
Receives K8 Report | No
Oct 1 Enrollment | 521

Student Enrollment and Demographics



663

Total Number of Students Served for 10+ Days Over the Year

2.5%

% English Learners

37.6%

% Students with IEPs

83.7%

% Economically Disadvantaged

Student Attendance

15.4%

% Students Attending at Least 95% of Instructional Days

29.7%

% Students Attending at Least 90% of Instructional Days

Score Level

Level 5

Performance

At or Above Target in

out of 5 Eligible Metrics

0.0 %

Improvement

Insufficient Data for Score

Goal Performance (All Students)

GOAL 4 | % of 11th Graders Proficient on Algebra, Biology, & Literature Keystones

Score: 2.5 %

-29.2 pts from 2021-2022 target

NOT MEETING

no data prior year

GOAL 5 | % of 12th Grade Career and Technical Education (CTE) Students Meeting Industry Standards

Insufficient Sample

American Indian / Alaskan Native

Insufficient Data for Score

Performance

Insufficient Data for Score

Improvement

Level

Asian

Insufficient Data for Score

Insufficient Data for Score

Black / African American

Insufficient Data for Score

Insufficient Data for Score

Hispanic / Latino

Insufficient Data for Score

Insufficient Data for Score

Multi Racial / Other

Insufficient Data for Score

Insufficient Data for Score

Native Hawaiian / Pacific Islander

Insufficient Data for Score

Insufficient Data for Score

White

Insufficient Data for Score

Insufficient Data for Score

English Learners

Insufficient Data for Score

Insufficient Data for Score

Students with IEPs

Insufficient Data for Score

Insufficient Data for Score

Economically Disadvantaged

Insufficient Data for Score

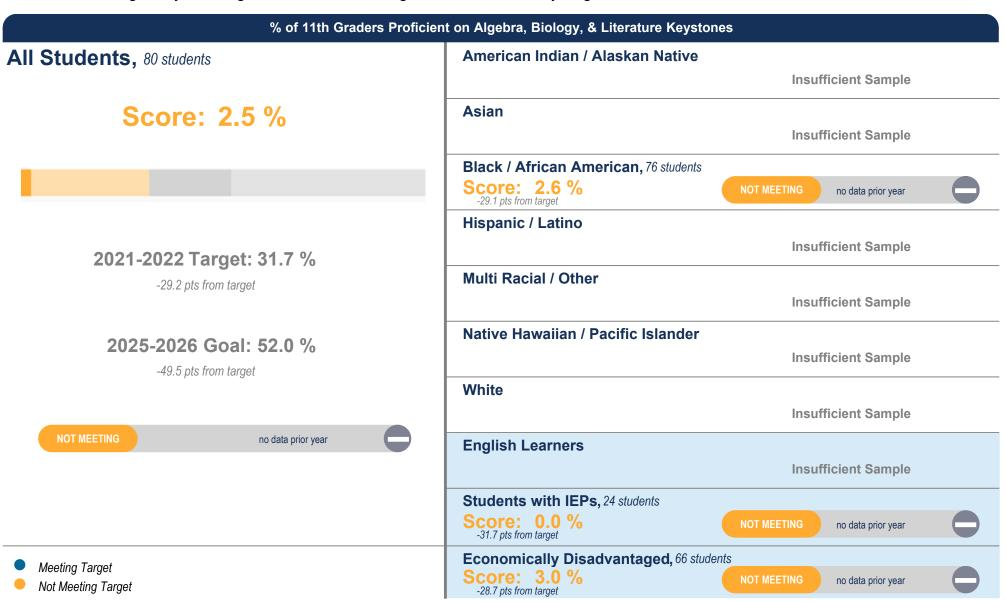
Insufficient Data for Score

Meeting TargetNot Meeting Target

Goal 4 - Keystone Proficiency

School Code | 6060 School Name | Martin Luther King High School

Goal 4: The percentage of students who are proficient on all three state high school assessments (Algebra, Literature, and Biology) by the end of their 11th grade year will grow from 26.1% in August 2019 to 52.0% by August 2026.



Goal 5 - Career and Technical Education

Graduation and College Readiness

School Code | 6060 School Name | Martin Luther King High School

Goal 5: The percentage of Career and Technical Education (CTE) students who pass an industry standards-based competency assessment by the end of their 12th grade year will grow from 54.5% in August 2019 to 80.0% in August 2026.

% of 12th Grade CTE Students Meeting Industry Standards

All Students

Insufficient Sample

AP, IB, or Dual Enrollment Course Metrics

14.4 %

82.5 %

% of Students Meeting Standard on AP Exam. on IB Exam. or in Dual Enrollment Course by End of 12th Grade

% of Students Participating in but Not Meeting Standard on AP Exam, IB Exam, or Dual Enrollment Course by the End of 12th Grade

3.1 %

% of Students Not Participating in AP Exam, IB Exam. or Dual Enrollment Course by the End of 12th Grade

Other Key Metrics

54.6 %

15.4 %

14.4 %

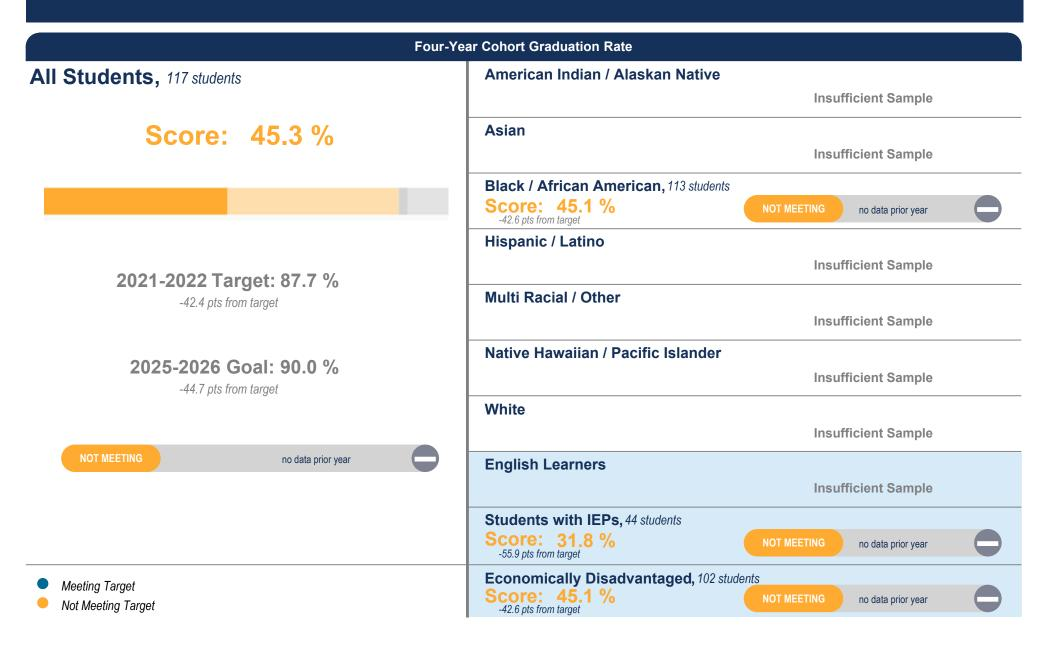
Ninth-Grade On-Track Rate

First-Fall Matriculation

% of Students Completing the FAFSA by End of 12th Grade

Graduation and College Readiness

School Code | 6060 School Name | Martin Luther King High School



Graduation and College Readiness

School Code | 6060 School Name | Martin Luther King High School

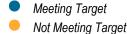
Four-Year Cohort Dro	Four-Year Cohort Drop-Out Rate		Four-Year Cohort Continuation Rate		
All Students 45 out of 117 students Score: 38.5%		All Students 19 out of 117 students Score: 16.2	%		
American Indian / Alaskan Native	Insufficient Sample	American Indian / Alaskan Native	Insufficient Sample		
Asian	Insufficient Sample	Asian	Insufficient Sample		
Black / African American 44 out of 113 students	Score: 38.9%	Black / African American 18 out of 113 students	Score: 15.9%		
Hispanic / Latino	Insufficient Sample	Hispanic / Latino	Insufficient Sample		
Multi Racial / Other	Insufficient Sample	Multi Racial / Other	Insufficient Sample		
Native Hawaiian / Pacific Islander	Insufficient Sample	Native Hawaiian / Pacific Islander	Insufficient Sample		
White	Insufficient Sample	White	Insufficient Sample		
English Learners	Insufficient Sample	English Learners	Insufficient Sample		
Students with IEPs 15 out of 44 students	Score: 34.1%	Students with IEPs 15 out of 44 students	Score: 34.1%		
Economically Disadvantaged 38 out of 102 students	Score: 37.3%	Economically Disadvantaged 18 out of 102 students	Score: 17.7%		

Guardrail 1 - Welcoming and Supportive Schools

School Code | 6060 School Name | Martin Luther King High School

Guardrail 1: Every school will be a safe, welcoming and healthy place where our students, staff and community want to be and learn each day. This means that our schools will be: 1) environmentally safe and clean; and 2) spaces with inclusive climates that provide students with access to robust social, emotional, and mental health supports.

School Climate Score	School Climate Survey
Insufficient Sample	Insufficient Sample Insufficient Sample Student Rating Parent Rating Teacher Rating
School Instruction Score	School Instruction Survey
Insufficient Sample	Insufficient Sample Insufficient Sample Student Rating Parent Rating Teacher Rating





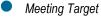
Yes

Guardrail 1 - Welcoming and Supportive Schools

School Code | 6060 School Name | Martin Luther King High School

Guardrail 1: Every school will be a safe, welcoming and healthy place where our students, staff and community want to be and learn each day. This means that our schools will be: 1) environmentally safe and clean; and 2) spaces with inclusive climates that provide students with access to robust social, emotional, and mental health supports.

% of Students Attending at Least 95% of Instructional Days	% of Students Atte	% of Students Attending		
students: 663 Students	Greater Than 95% of Instructional Days	15.4 %		
Score: 15.4 %	90-95% of Instructional Days	14.3 %		
	85-90% of Instructional Days	8.9 %		
2021-2022 Target: 52.9 % 2025-2026 Goal: 60.0 % -44.6 pts from target	80-85% of Instructional Days	8.5 %		
NOT MEETING no data prior year	Less than 80% of Instructional Days	52.9 %		
% of Students Attending at Least 90% of Instructional Days	Additional Metri	cs		
tudents: 663 Students Score: 29.7 %	40.8% % of Teachers Attending	85.1% Teacher Annual Retention		
	at Least 95% of Work			
	Days (Cumulative)			
2021-2022 Target: 82.3 % 2025-2026 Goal: 94.0 % 2026-2026 Goal: 94.0 % 2025-2026 Goal: 94.0 %	Days (Cumulative) 75.7%	24.3%		



Not Meeting Target

Guardrail 2 - Enriching and Well-rounded School Experiences

Guardrail 3 - Partnering with Parents / Family Members

School Code | 6060 School Name | Martin Luther King High School

Guardrail 2: Every student will have a well-rounded education with co-curricular opportunities, including arts and athletics, integrated into the school experience.

Guardrail 3: Every parent and guardian will be welcomed and encouraged to be partners in their child's school community.

% of Students Participating in Co-Curricular / Athletics Activities **School Relationship Score** % of Students Participating in Co-Curricular / Athletics **Insufficient Sample** Activities **Data Unavailable Additional Metrics** Yes School Has a SAC/Parent Advisory Group No School Has a SAC/Parent Advisory Group That Meets Regularly Meeting Target Number of SAC/Parent Advisory Group Not Meeting Target Meetings

Guardrail 4 - Addressing Racist Practices

School Code | 6060 School Name | Martin Luther King High School

Guardrail 4: Our students' potential will not be limited by practices that perpetuate systemic racism and hinder student achievement.

	Suspension Disproportionality			% of Students Receiving Zero Out-of-School Suspensions		
	% of Enrollment (Total Enrollment)		% of Suspensions Given to Each Subgroup	All Students: 663	Students	
All Students	(521)					
American Indian / Alaskan Native	0.2 %	(1)	0.0 %	89.7 %		
Asian	0.6 %	(3)	0.0 %			
Black / African American	92.7 %	(483)	95.9 %	2021-2022 Target -5.3 pts from tar		-2026 Goal: 95.0 %
Hispanic / Latino	4.6 %	(24)	3.1 %	NOT MEETING	no data	a prior year
Multi Racial / Other	1.2 %	(6)	0.0 %	NOT MEETING	IIU uala	pilot year
Native Hawaiian / Pacific Islander	0.0 %	(0)	0.0 %	Disproportion	ality in AP, IB, and Dual E	inrollment Courses
White	0.8 %	(4)	1.0 %	_ All Students	Black / African American	Hispanic / Latino
English Learners	2.5 %	(13)	3.1 %	18.6 %	18.1 %	50.0 %
Students with IEPs	37.6 %	(196)	37.8 %			
Economically Disadvantaged	83.7 %	(436)	87.8 %	Meeting TargetNot Meeting Tar	rget	